## **Outdoor Furniture**



If you have any problems with this product (missing or damaged parts, assembly issues, etc.),

## PLEASE <u>DO NOT RETURN</u> TO THE RETAILER/STORE

where you purchased the product.

Please call our Toll-Free Customer Service Hotline at: **1-866-988-3300**Between 8:00 AM and 5:00 PM Pacific Standard Time, Monday through Friday

To expedite any future warranty claims, please retain the instruction sheet, warranty card and receipt for future use.

#### **Care and Maintenance**

Store furniture in an upright position. Be careful not to allow water to build up in frames, as this will cause corrosion and freeze damage in cold climates. Wash all frames with a solution of mild soap and water. Rinse with clean water and dry with a soft absorbent cloth towel. Frames can be treated with a liquid wax for maximum protection against UV rays and/or salty, damp air. If your set includes cushions, slings, and/or an umbrella, they may be cleaned by hand with a solution of soap and water with a clean water rinse. (Never machine wash cushions, slings or umbrella covers as this will result in shrinkage or damage). After cleaning cushions, tip on end and allow to drip dry. (Never use a commercial or home dryer to tumble dry fabric goods). Do not use bleach or solvents to clean any product! This will void the warranty.

## **Outdoor Furniture**

#### 1-Year Limited Warranty Program

For a period of one (1) year after date of purchase, the Manufacturer will either repair or replace defective components in accordance with this Limited Warranty. This warranty is between the Manufacturer and the original purchaser and is valid only when accompanied by the original purchaser's sales receipt showing original date of purchase and location of purchase. Replacements under this warranty revert back to the date of original purchase for future warranty.

The Manufacturer or its authorized dealer can accept or reject warranty claims based on its findings. This warranty applies in normal residential use only and is not intended for commercial use. The Manufacturer can make substitutions as required of materials, components, and sub-components of comparable value and utility. This warranty is limited to product repair or replacement (to be determined solely by the Manufacturer). Warranty return is limited to only the single affected component.

This limited warranty covers only manufacturing defects and does not cover normal wear and tear, damage due to acts of nature (such as, but not limited to freezing or high winds), abuse or misuse, including chemical damage from suntan oil or other chemicals, exposure to extreme heat or cold, abrasion or excessive weight. This product is intended to be used in standard installations only. This warranty is void if the product is not used for its intended purpose. The Manufacturer disclaims liability for any aspect of installation and any inconvenience caused by a defective part of a component.

Certain items are not covered by this warranty. These include, but are not limited to the following:

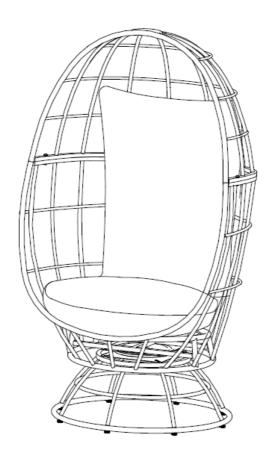
- 1. Components subjected to abuse, including abuse intended to simulate failure.
- 2. Damages caused by retailer, shipper or installation crew (such as scratches, dents, tears, chips, etc.).
- 3. Any part that merely exhibits normal wear yet functions essentially as new, including chips, scratches or stretching of materials and stitching.
- 4. Tears, punctures, scratches or any damage caused by improper installation or use.
- 5. Damage to frames/welds resulting from improper assembly or exposure to water and/or sub-freezing temperatures is not covered. General frame rusting is not covered.
- 6. Fading and/or discoloration of fabrics/cushions/straps/wicker resulting from exposure to the elements, chemicals, oils, fluids or any other cause are not covered.
- 7. Umbrella bases are not covered under any circumstances.
- 8. Items sold "as is" or floor models.

To make a claim, call the toll-free number below. Please have available a copy of the original sales receipt along with a brief description of the problem. Please also provide your email address and daytime telephone or cell phone number. All items may be charged actual freight costs plus \$15 for handling. Repairs or replacement will be made at the Manufacturer's option. Sales and use taxes, plus shipping and handling charges are the responsibility of the consumer.

THIS IS THE ENTIRE EXCLUSIVE EXPRESS LIMITED LIABILITY. THE MANUFACTURER NEITHER MAKES NOR IS RESPONSIBLE FOR ANY OTHER WARRANTIES, EITHER EXPRESS OR IMPLIED, INCLUDING THOSE OF RETAILING DEALERS. THIS EXCLUSIVE REMEDY IS LIMITED TO RECEIPT OF A CREDIT IN CONNECTION WITH THE REPAIR OR REPLACEMENT OF ANY PRODUCT OR COMPONENT DEEMED TO BE DEFECTIVE UNDER THE TERMS AND CONDITIONS AS STATED IN THIS WARRANTY. NEITHER THE PRODUCT MANUFACTURER NOR ITS AGENTS SHALL BE LIABLE IN ANY CASE FOR INCIDENTAL, INDIRECT, SPECIAL OR CONSEQUENTIAL DAMAGES RESULTING FROM THE USE OF THIS PRODUCT OR ARISING OUT OF ANY BREACH OF THIS WARRANTY OR NEGLIGENCE EVEN IF IT HAS BEEN ADVISED OF THE POSSIBILITY OF SUCH DAMAGES. EXCEPT AS OTHERWISE MAY BE REQUIRED BY LAW, THERE ARE NO OTHER EXPRESS OR IMPLIED WARRANTIES OTHER THAN THE WARRANTY DESCRIBED HEREIN, AND ALL OTHER WARRANTIES, INCLUDING ANY IMPLIED WARRANTY OF MERCHANTABILITY OR FITNESS FOR A PARTICULAR PURPOSE ARE EXPRESSLY DISCLAIMED.

Contact Customer Service at 1-866-988-3300

# Assembly Instructions FRS50006H



# Steel Swivel Egg Chair

Questions, problems, or missing parts?
Before returning to the store, call Customer Service.

1-866-988-3300 8 a.m. -5 p.m., PST Monday - Friday

Retain this manual for future use.

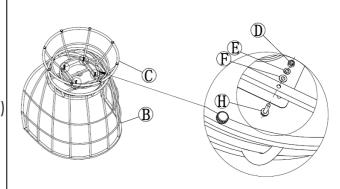
# Parts & Tools

PART	QTY	PICTURE & DESCRIPTION	PAR	T QTY	PICTURE & DESCRIPTION
А	1	back frame	K	1	allen wrench
В	1	seat frame			
С	1	swivel base			
D	7	M6 nut			
Е	4	spring washer			
F	7	washer			
G	3	M6*50 bolt with washer	ple surfa	WARNING: To avoid damage of this production, please use either the carton or another soft surface such as carpet as a working surface to prevent product damage during assembly	
Н	4	M6*30 flat bolt with washer		Need for assembly:	
-	2	Connecting			+
J	2	) hex wrench			2 people

## **Egg Chair Assembly**

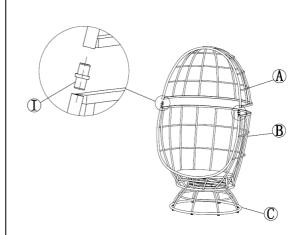
### Step 1:

- Place the seat frame (B) upside down on a soft surface such as carpet.
- Attach the swivel base (C) to the seat frame (B) by lining up screw holes on the seat frame (B) with corresponding screw holes on the swivel base (C).
- Secure with M6\*30 flat bolt with washer (H) washer (F), spring washer (E) and M6 nut (D).loosely tighten using allen wrench (K) and hex wrench(J).
- Do not completely tighten screws until all screws are in place.



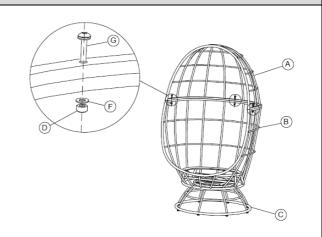
## Step 2:

- Put the assembled swivel base (C) and seat frame (B) upside down on a soft surface such as carpet.
- Attach the back frame (A) to the seat frame (B) by lining up screw holes on the seat frame (B) with corresponding screw holes on the back frame (A).
- Insert the connecting (I) into the upper and lower tube.
- Do not completely tighten screws until all screws are in place.



## Step 3:

- Attach the back frame (A) to the seat frame (B) and swivel base (C) by lining up screw holes on the seat frame (B) with corresponding screw holes on the back frame (A).
- Secure with M6\*50 bolt with washer (G), washer (F) and M6 nut (D), tighten using allen wrench (K) and hex wreanch (J).
- Do not completely tighten screws until all screws are in place.



# Step 4:

- Tighten all the screws.
- Put the cushion on the chair.
- You are now ready to enjoy your new chair

